NZQA Exams

Things to remember



Exam Centre Manager

- Ms Thomas-Ragg is Exam Centre Manager
 - Controls the external exams
 - Based in English resource room (L block)
- Mrs Beasleigh is Principal's Nominee
 - Office next to Reception







Expectations

- Exams are Tuesday 5 to Friday 29 Nov
- You must be in correct school uniform
- Students without correct uniform will be asked to correct it or seek a uniform pass
 - i.e. sent to shave, remove polish, remove jewellery, etc
- Be quiet moving around exam rooms at all times
- Make sure you have checked your NZQA Learner login (username & password)



Venues


- L Block classrooms (L1-L10, L12)
- Specialist Assessment Conditions O13,
 S2, O6 & O7
- Check the Auditorium window on the day for your venue



Time

- Be early 30 minutes before start
- Morning exams start @ 9.30 am
- Afternoon exams start @ 2 pm
- You cannot leave in first 45 or last 15 minutes of an exam session
- Running late? Go straight to exam. You can enter within first 30 minutes
- See Mrs Thomas-Ragg if you have any issues





What to bring with you . . .

You **MUST** have:

- Admission slip (also called candidate slip)
- Stationary pack
- School ID (or driver's licence or passport)
- NZQA Learner Login for Digital Exam

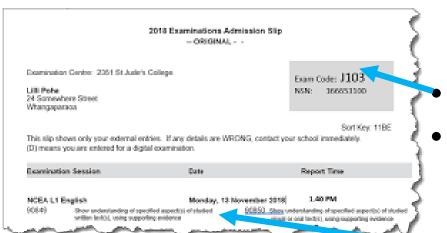
You may have:

- Evacuation pack
- Water in clear (label free) bottle





2018 Examinations Admission Slip



Admission slip

Handed out in week 2

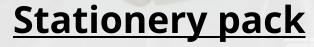
Exam code

NSN (national student number)

Check exams

Anything incorrect? See Mrs Beasleigh or message her via Teams If you forget your slip, go to Mrs Stott in the Data Systems Office (Admin Block) and ask her to print you a new one. You will then go to Mrs Beasleigh to get it signed.





- Pens (blue, black)
- Ruler
- Calculator
- Highlighter
- School ID or licence

On your desk – use this stuff!

Evacuation pack

- Medication
- Phone (switched off)
- Watch
- Keys
- Wallet

Under your chair – **don't touch!**





Do NOT bring . . .

- Notes in any form (paper, usb, etc)
- Packets/boxes of tissues (these will be supplied)
- Lollies/food (unless agreed due to medical conditions contact Mrs Thomas-Ragg)
- Headphones & electronic devices
 (phone/watch must go in evacuation pack under seat)
- Non-approved calculators or translators (stored in bag at front of room)



Before your exam . . .

- Check you have your NZQA Learner Login (username & password) for Digital Exams
- Check exam sessions & set reminder alarms
- Pack your stationery & evacuation bags + wear correct uniform
- Be at school 30 min before
- Check Auditorium window for your room find your exam code on the list
- Sick/trauma? get the derived grade application ASAP





Attending Exams

- You are expected to attend your exams
- Sickness, accident, injury, family bereavement, other emergency? Or sick in an exam?
 - You may be able to apply for a Derived Grade
 - Deans and reception have the application form
 - Take form to doctor for them to complete if sickness/injury involved
 - Give back to Mrs Beasleigh who will submit to NZQA



During your exam . . .

- Follow exam supervisor's instructions
- Make sure you write in YOUR papers check the NSN & exam code matches your admission slip
- Cross mistades mistakes out don't use pencil, correcting fluid or erasable pens
- Only booklets that you write/draw in will be marked – BLUE or BLACK pen only
- Hand in all answer booklets at the end





Digital Exams

- For some subjects check your entries
- Use your own laptop
 - Ensure it is fit to use in the exams <u>Device readiness check</u>
 - Bring charger (just in case)
 - Close/remove all notifications/pop ups before exam (these will cause a lock out)
 - Check your school emails for more information
 - There will be a paper copy of the exam available
- Follow instructions from supervisor
- You must know your NZQA username & password





More Information



Go to NZQA's Student Assessment Hub https://www2.nzqa.govt.nz/ncea/student-assessment-hub/

Login/register to access results via learner login

Use a personal email (NOT school one) if you are in your last year of school



After exams . . .

- Relax
- Enjoy Xmas & family time
- Do a holiday job, volunteer, etc

17 January – log onto NZQA website for results
Exams can be viewed via NZQA website from late January
Review/Reconsideration is possible
– email Mrs Beasleigh

Mid-February – log onto NZQA website to order your NCEA certificate



